Complete Step By Step Beginners Guide To Design And Build Your Own Inexpensive

In today's digital era, having a website has become a necessity for individuals and businesses alike. However, the cost of hiring a professional web designer can be expensive, especially for beginners. Thankfully, with the right guidance, you can design and build your own website at an affordable cost. In this comprehensive guide, we will provide you with step-by-step instructions on how to create your own website from scratch without breaking the bank.


Choosing the Right Platform

The first step in building your own website is to choose the right platform. There are various options available, ranging from website builders to content management systems (CMS). We will discuss and compare different platforms to help you make an informed decision based on your needs and preferences.

Registering a Domain Name

Once you have selected a platform, it's time to register a domain name. Your domain name is your website's address on the internet (e.g., www.yourwebsitename.com). We will guide you through the process of choosing a unique and memorable domain name and registering it with a reputable domain registrar.

Hydroponics Growing System: A Complete Stepby-Step Beginners Guide to Design and Build Your Own Inexpensive Hydroponics System for Growing Plants in Water. ... REQUIRED (Gardening for Beginners) by Green Div (Kindle Edition)





Language : English
File size : 937 KB
Text-to-Speech : Enabled
Screen Reader : Supported
Enhanced typesetting : Enabled
Print length : 138 pages
Lending : Enabled



Choosing a Web Hosting Provider

After registering a domain name, you need to find a reliable web hosting provider to store your website's files and make it accessible to visitors. We will explain different types of web hosting services and help you select a cost-effective option that suits your website's requirements.

Designing Your Website

Now comes the fun part – designing your website. We will introduce you to user-friendly web design tools and explore the basics of website layout, color schemes, typography, and imagery. This section will help you create a visually appealing and professional-looking website that reflects your brand or personal style.

Customizing Your Website with Themes and Templates

If you are new to web design and coding, utilizing pre-designed themes and templates can save you a significant amount of time and effort. We will show you how to choose and customize themes and templates to achieve the desired look and functionality for your website.

Adding Content to Your Website

Content is key when it comes to building a successful website. We will provide you with tips on creating engaging and relevant content that resonates with your target audience. From text to images, videos, and interactive elements, you will learn how to populate your website with compelling content.

Optimizing Your Website for Search Engines

Having a well-designed website is not enough; you also need to ensure it can be easily found by search engines. Search engine optimization (SEO) plays a vital role in driving organic traffic to your website. We will explain the basics of SEO and guide you through implementing optimization techniques to improve your website's visibility in search engine results.

Testing and Launching Your Website


Before launching your website to the public, it is crucial to thoroughly test its functionality and user experience. We will provide you with a checklist of essential tests to ensure that your website is fully functional and ready to attract visitors. Additionally, we will guide you through the process of launching your website online.

Maintaining and Updating Your Website

Building a website is not a one-time task; it requires regular maintenance and updates. We will discuss best practices for keeping your website secure, monitoring its performance, and implementing necessary updates to enhance its functionality.

With this step-by-step beginner's guide, you now have the knowledge and confidence to design and build your own website at an affordable cost. Building a website no longer needs to be a daunting task. By following the instructions

provided, you can unleash your creativity and share your ideas, products, or services with the world.



Hydroponics Growing System: A Complete Stepby-Step Beginners Guide to Design and Build Your Own Inexpensive Hydroponics System for Growing Plants in Water. ... REQUIRED (Gardening for Beginners) by Green Div (Kindle Edition)

★★★★ 4.1 out of 5

Language : English

File size : 937 KB

Text-to-Speech : Enabled

Screen Reader : Supported

Enhanced typesetting: Enabled

Print length : 138 pages

Lending : Enabled



<u>Do you want to learn how to design and build your own inexpensive</u> <u>hydroponics system for growing plants in water? If yes, then keep</u> <u>reading...</u>

Hydroponics is a technique for developing plants, without soil, that has been used for a huge number of years. From the start, it might appear to be opposing to develop plants with no dirt, however hydroponics is an unpredictable framework that works superior to the conventional strategy for developing plants in soil.

In a hydroponic developing framework, a supplement charged, amphibian arrangement is flushed through the root zone to furnish the plants with the assets required for ideal development.

There are numerous advantages to utilizing hydroponic develop frameworks: less assets are expended, arable land isn't required, and the harvestable plants are of higher caliber than when developed utilizing conventional strategies. In the last 60 or 70 years, these advantages have expanded the notoriety of hydroponics, and have extended the constrained prospects of indoor and urban planting.

This book covers the following topics:

- What is hydroponics?
- Benefits of hydroponics
- Hydroponics vs soil gardening
- Build your own hydroponic system
- Different types of hydroponic system
- PH in Hydroponic system

...And much more!!

The word "hydroponics" comes from the Greek word for water, "hydro," and "ponics," meaning labor. The idea is that there is no soil needed for the plants, and that it is instead the water that does the "labor" of keeping the plants alive and healthy.

There are various offshoots of hydroponics. One popular one that may come upon in your research or in conversation is aquaponics. They sound similar, certainly, and both use different names that mean "water," but aquaponics uses fish to help raise the plants.


The fish are in one tank, and instead of the water of that tank being filtered out and all those valuable extra nutrients for plants going to waste, as in a traditional system, it is instead filtered into a hydroponics bed for the plants, providing them with the nutrients.

Hydroponics offers people more benefits compared to traditional soil-based farming, including the capacity to grow food in arid climates, very cold places, and other areas where conventional agriculture won't work. This science allows the expansion of food production even in remote places or dense urban areas.

Many people, when they first hear about hydroponics, are confused and unsure about the benefits since they're used to picturing plants growing in the soil. The importance of soil is taught to us from an early age in biology class, and it can be challenging at first to understand how it's possible to give a plant everything that it needs without also giving it a large plot of land to grow in.


So, what, exactly, is hydroponics? And what are the systems that you can choose from? What can you grow from it, and how does it work? These next few chapters will outline all that you need to know so that you can create your own system at home and reap the benefits of having a garden without any of the accompanying mess or need for lots of space. Educate yourself on hydroponics and see how you'll be able to benefit from it, just like hundreds of others.

Ready to get started? Click "Buy Now"!



Theatre and Race in the World of Harvey Young: An In-depth Exploration

The world of theatre holds a mirror to society, reflecting both its joys and its conflicts. Over the years, it has played a crucial role in addressing social and political...



The Untold Story of Anne Beiler: From Pain to Success

Do you love the irresistible aroma of freshly baked pretzels? If so, we bet you're familiar with Auntie Anne's Pretzels, the popular chain that has delighted taste buds all...



Sales Prospecting Strategies And Skills: Unlocking the Secrets to Success

Are you looking to enhance your sales prospecting strategies and skills? Are you eager to unlock the secrets that can take your sales game to the next level? Look no further!...




Dance And Corporeality In Times Of Travel And Migration Routledge Advances In

The Power of Dance in a Globalized World Dance is a universal language that transcends borders and brings people together. In times of travel and migration,...



The Misadventures Of Retired Jersey Chaser: A Tale of Love, Lust, and Basketball

Once upon a time, in the fast-paced world of professional sports, there lived a retired Jersey chaser. For those unfamiliar with the term, a Jersey chaser refers to a person...



Rediscovering Lost Gems: Not Since Mark Twain Stories Newly Revised

The Resurgence of Mark Twain's Masterpieces Mark Twain, one of America's most celebrated writers, is known for his timeless tales that have captivated readers...



Zombie Valentine Day - A Love Story Like No Other

Valentine's Day is often associated with roses, chocolates, and romantic gestures. However, there is one version of this loved-up holiday that takes it to a...



How Cuban Devotion To Mary Helped Me Grow In Faith And Love

When I first visited Cuba, I was captivated by the deep devotion and love the Cuban people showed towards the Virgin Mary. Growing up in a different culture, I didn't fully...