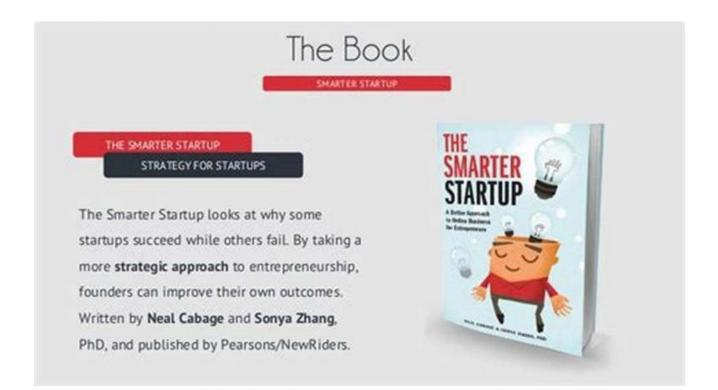
The Ultimate Visual Guidebook To Building Your Startup: Secrets to Success!

Starting your own business can be intimidating and overwhelming, but with the right guidance and visual aids, you can bring your startup dreams to life. In this comprehensive guidebook, we will explore the key steps involved in building a successful startup, all presented in an engaging and visually appealing manner.

Chapter 1: Crafting Your Vision

Every successful startup begins with a clear vision. Take your time to brainstorm and map out your ideas. Use visuals to delve deeper into your concepts, creating mind maps and diagrams that help you outline your product or service. Visualization aids will bring your vision to life and provide a solid foundation to build upon.





The Startup Equation: A Visual Guidebook to

Building Your Startup by Steve Fisher (Kindle Edition)

🚖 🚖 🚖 🚖 4.5 out of 5	
Language	: English
File size	: 79453 KB
Text-to-Speech	: Enabled
Screen Reader	: Supported
Enhanced typesetting : Enabled	
Word Wise	: Enabled
Print length	: 493 pages



Chapter 2: Market Research Made Fun

Understanding your target market is essential for any startup. However, market research can often be mundane and time-consuming. To make it more engaging, use visualizations to present your data creatively. Infographics, charts, and graphs can help you identify trends and analyze competitor landscapes effortlessly.



Chapter 3: Building Your Dream Team

A successful startup requires a strong team, and visuals can assist in the recruitment process. Utilize visually appealing job posts and interactive videos to attract top talent. Diagrams that highlight the desired skill set and collaborative work environments can help candidates visualize the potential of joining your team.



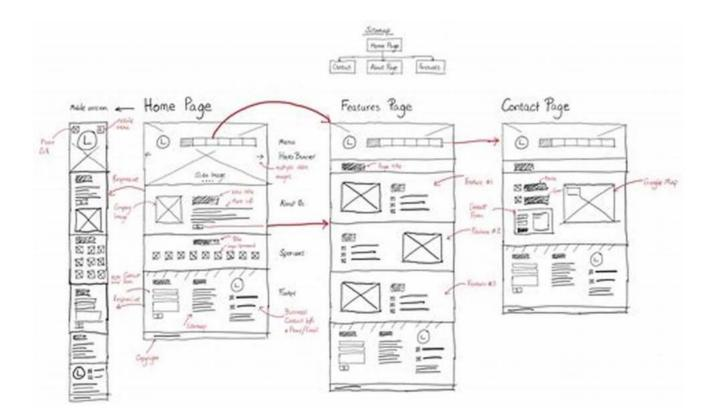
Chapter 4: Designing Your Brand Identity

Your brand identity is crucial as it shapes how your target audience perceives your startup. Visualize your brand by creating mood boards, color palettes, and logo sketches. These visual representations can help you establish a consistent and visually captivating brand image that resonates with your target market.



Chapter 5: Building a User-Friendly Website

Your startup's website is often the first point of contact for potential customers. An aesthetically pleasing and easy-to-navigate website increases user engagement. Use visual aids, such as wireframes and prototypes, to create a user-friendly interface that will leave a lasting impression on your audience.



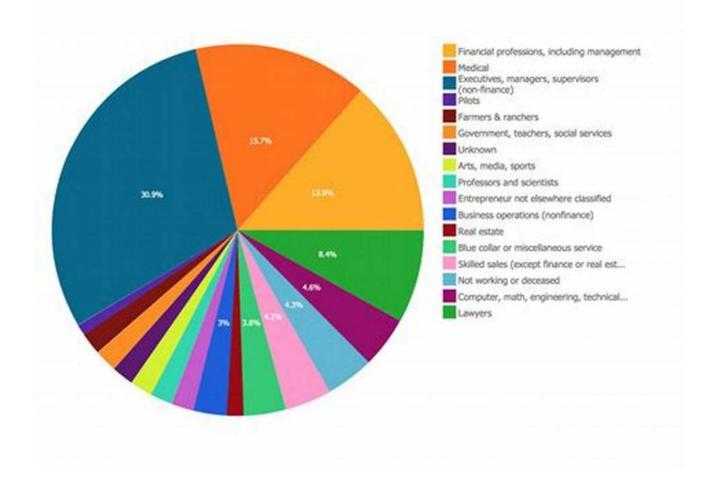
Chapter 6: Constructing a Solid Marketing Strategy

Marketing is crucial for any startup's growth. Visualize your marketing strategy through the use of flowcharts, visual timelines, and customer journey maps. These tools will help you map out your campaigns, social media strategies, and identify key touchpoints to better engage with your audience.



Chapter 7: Funding and Financial Management

Securing funding and managing finances are vital aspects of any startup. Create visual financial projections, graphs, and pie charts that display the potential return on investment for potential investors. Make your financial data easy to understand, visually appealing, and transparent to garner trust and support.



Chapter 8: Scaling and Growth

As your startup starts to gain traction, scalability becomes a crucial aspect. Visualize your growth potential by using interactive maps, future expansion plans, and revenue projections. Sharing these visuals with your team and potential investors can help solidify your credibility and growth prospects.






Choose "Fill" in the Format Shape box then "Solid" or "Gradient" depending on the appearance of the object. Change colour as shown in the picture.


Chapter 9: Customer Feedback and Improvement

Expert feedback is invaluable in refining your startup. Incorporate visual feedback tools like heatmaps and user flow analysis to pinpoint areas for improvement. Visualizing user feedback will help you identify pain points, enhance user experience, and create a product or service that exceeds customer expectations.



Chapter 10: Celebrating Success and Ongoing Innovation

As your startup grows, take the time to celebrate your achievements and encourage ongoing innovation. Visualize your success through infographics and graphs that showcase key milestones, positive customer testimonials, and innovation breakthroughs. Sharing these accomplishments visually further fuels motivation and inspires continued success.



Building a startup is a challenging endeavor, but with this ultimate visual guidebook, you now have the tools and inspiration needed to make your startup dreams a reality. Embrace the power of visualization, engage your audience through captivating visuals, and watch your startup thrive! Good luck!

The Startup Equation: A Visual Guidebook to Building Your Startup by Steve Fisher (Kindle Edition)



****	4.5 out of 5
Language	: English
File size	: 79453 KB
Text-to-Speech	: Enabled
Screen Reader	: Supported
Enhanced types	etting : Enabled
Word Wise	: Enabled
Print length	: 493 pages




Filled with infographics, visuals, and case studies—a vibrant, practical guide to creating a winning business model for any startup

The Startup Equation leads you step by step through the decisions and data to find your perfect startup model. You'll learn how to identify your "entrepreneurial type" and follow the book's visual roadmap to building your own successful business plan for your unique dream. The book provides the blueprint for not only understanding the startup economy, but the challenges and opportunities for every type of new business.


Steve Fisher is co-founder of the Revolution Factory, a global network that funds, builds, and launching new products. He is also co-founder of The Revolution Institute, a global nonprofit that promotes social good.

Ja-Naé Duane is a speaker, strategist, social scientist, artist, creative economist, and author of How to Start Your Business with \$100.




The Best Pitcher In Baseball: A Dominant Force on the Mound

Baseball is a sport that has been ingrained in American culture for decades, captivating fans around the world with its unique blend of strategy, athleticism,...




The Untold Story of The Bouncer Joe The Bouncer

Step into any popular nightclub or bustling bar, and you'll likely spot a figure quietly observing the scene, ensuring the safety and security of all...



Excuse Me While I Save The World: Unleashing the Power of Individual Actions

With global challenges such as climate change, poverty, and inequality plaguing our world, it often feels overwhelming to see how one person can make a difference. However,...



Know Your Hairitage Zara Wash Day: Nourish Your Locks and Embrace Your Roots!

Want to transform your haircare routine and embrace your natural beauty? Look no further! Introducing "Know Your Hairitage Zara Wash Day," a revolutionary haircare regimen...



Unveiling the Super Secret Valentine Ready Freddy 10 - Perfect Read for Your Little One!

Are you on the hunt for a heartwarming and exciting read for your little bookworm this Valentine's Day? Look no further! Dive into the world of Ready Freddy with the...

IRS Payroll Tax Debt: Prevent Business Turmoil


IRS PAYROLL TAX DEBT-PREVENT BUSINESS TURMOIL

Form 941 Payroll Tax Debt Payroll Tax Debt Relief Martha In today's competitive business landscape, one of the most significant threats that could disrupt the stability and success of any company is payroll tax debt....



The Ultimate Visual Guidebook To Building Your Startup: Secrets to Success!

Starting your own business can be intimidating and overwhelming, but with the right guidance and visual aids, you can bring your startup dreams to life. In this comprehensive...



Bad Kitty Christmas - The Ultimate Guide to a Mischievous Holiday Season!

Are you ready to have a hilariously naughty Christmas this year? Look no further than the Bad Kitty Christmas! Step into the world of an adorable yet...