
Unlock Your Creativity: Learn How To Draw Woodland Animals In Simple Steps!

Are you fascinated by the beauty and mystique of woodland animals? Do you find yourself mesmerized by their grace and charm? Well, here's your chance to bring them to life! In this tutorial, we will guide you through the simple steps of drawing your favorite woodland animals.


1. The Majestic Deer



Start by sketching the basic shape of the deer's body. Then, add details like its antlers, eyes, and ears. Gradually add more definition to its body, paying close attention to the curves and proportions. With every stroke, you'll see the deer come alive on the paper!

How to Draw: Woodland Animals: in simple steps

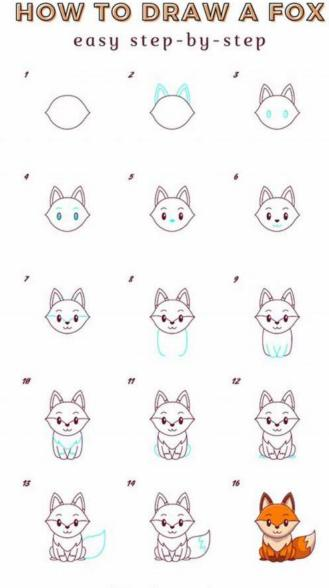
by Susie Hodge ([Print Replica] Kindle Edition)







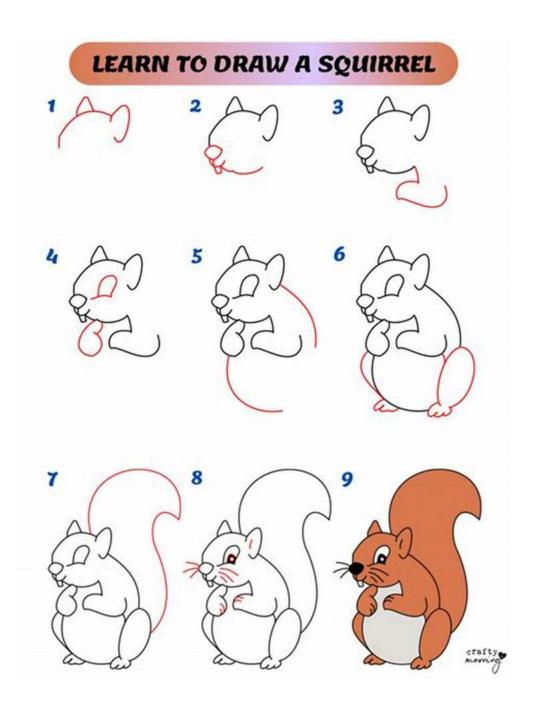
2. The Sly Fox



www.diybunker.com

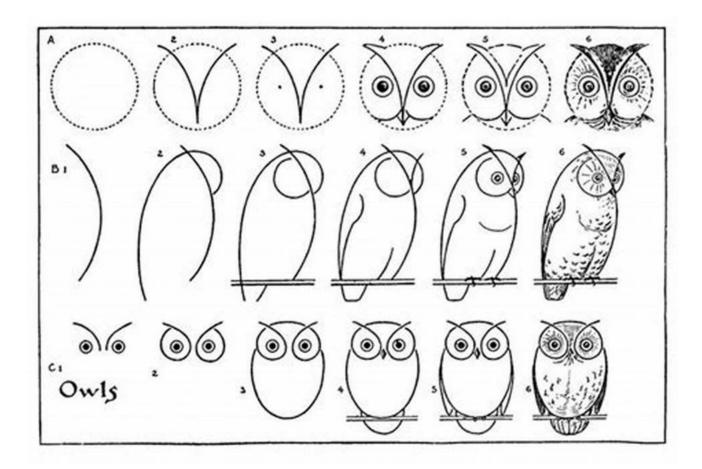
The fox is known for its cunning nature and striking appearance. Begin by outlining the head and body of the fox, using gentle curves to capture its sleekness. Don't forget to add its pointy ears and intelligent eyes! As you add more details, you'll witness the fox's slyness manifest on your canvas.

3. The Adorable Squirrel



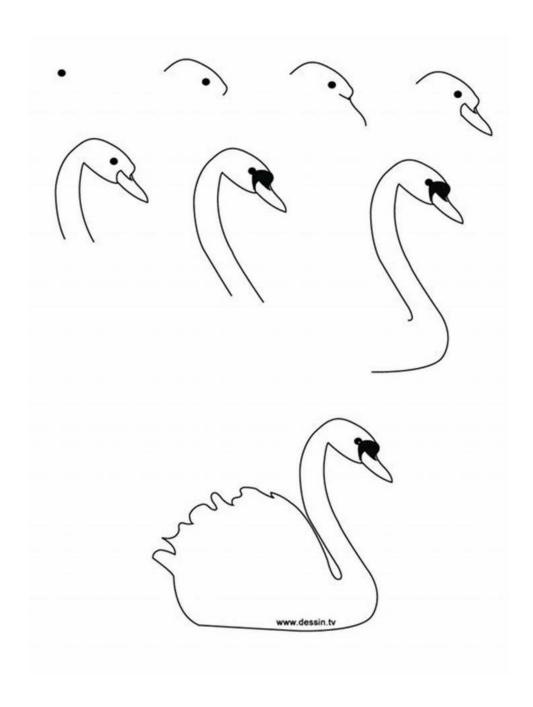
Squirrels are known for their playful antics and fluffy tails. Start by drawing the squirrel's round body and its bushy tail. Focus on the intricate details of its face, such as its button-like eyes and cute little nose. With every stroke, you'll capture the squirrel's playful energy!

4. The Wise Owl



Owls symbolize wisdom and mystery. Begin by sketching the owl's large round head and its majestic wings. Don't forget to include its perceptive eyes and sharp beak! As you add more details, you'll witness the wise owl taking shape on your paper, ready to impart its knowledge.

5. The Graceful Swan




Swans inspire elegance and grace. Start by outlining the swan's long, slender neck and its beautiful wing shape. Pay attention to the delicate details of its face, including its beak and eyes. Adding the final touches, you'll see the graceful swan emerge from your artwork, ready to glide across imaginary lakes.

By following these simple steps, you can unlock your artistic potential and bring these enchanting woodland animals to life. Let your creativity soar as you capture

their essence on paper!

Remember, practice makes perfect, so don't worry if your first attempts aren't flawless. Embrace the learning process and allow yourself to make mistakes. With time and dedication, you'll soon master the art of drawing woodland animals.

So, what are you waiting for? Grab your sketchbook and pencils, and let's embark on a journey into the enchanting world of woodland animals. Unleash your imagination and create breathtaking drawings that showcase the magic of nature!



How to Draw: Woodland Animals: in simple steps

by Susie Hodge ([Print Replica] Kindle Edition)

★★★★ 4.5 out of 5
Language : English
File size : 101718 KB
Screen Reader : Supported
Print length : 32 pages




Learn how to draw all kinds of woodland animals using this fun and easy step-by-step method. Starting with simple shapes, Susie Hodge shows you how easy it is to develop circles, rectangles, squares and ovals into an exciting selection of animals and birds including rabbits, badgers, woodpeckers, wolves, squirrels and chipmunks. If you have never drawn before this is definitely the book for you, and there is a lot here to inspire more experienced artists too.




The Ultimate Guide: Learn How To Draw Faces In Simple Steps!

Are you fascinated by the art of drawing but feel intimidated when it comes to drawing faces? Don't worry, we've got you covered! In this comprehensive guide, we will take...




The Hidden Language of Art: A Journey through Susie Hodge's Symbolism

Symbolism is a timeless language that transcends barriers and allows artists to communicate complex ideas through visual representation. Renowned art historian and author,...



Learn How To Draw People In Simple Steps - Master the Art of Sketching Portraits

Drawing people can seem like a daunting task, especially for beginners. The human figure is intricate and often requires...




Just Draw Faces In 15 Minutes

Do you want to learn how to draw faces? Have you always been impressed by artists who effortlessly capture the beauty and expression of a face with their pencils? Look no...




The Unforgettable Adventure of Sonic Boom Comic Book - Mad Cow Mayhem

It's time to dive into the captivating world of Sonic Boom, as we witness the thrilling escapades of our beloved heroes in the Mad Cow edition of the renowned comic book...




The Extraordinary Power Of Caring For Your People Like Family: Creating a Culture of Trust and Support

When it comes to building successful organizations, the importance of caring for your people like family cannot be overstated. In a world where competition is fierce and...



Unveiling the Mastermind: William Forsythe And The Creation Of 21st Century Ballet Critical Read

When it comes to revolutionizing the world of ballet, one name stands out above all others: William Forsythe. This visionary choreographer, born on December 30, 1949, in New...



Unlock Your Creativity: Learn How To Draw Woodland Animals In Simple Steps!

Are you fascinated by the beauty and mystique of woodland animals? Do you find yourself mesmerized by their grace and charm? Well, here's your chance to bring them to life!...

how to draw woodland animals how to draw woodland creatures how to draw woodland

how to draw woodland art how to draw woodland animals step by step

how to draw woodland animals in simple steps how to draw woodland trees

how to draw woodland fairies how to make woodland mansion map

how to make woodland mansion map in minecraft